

Tao Heung Holdings Limited 稻香控股有限公司*

(Incorporated in the Cayman Islands with Limited Liability) Stock Code : 573



Contents

Corporate Information	2
Financial Highlights	3
Interim Condensed Consolidated Financial Statements	
intenin Condensed Consolidated Financial Statements	
Condensed Consolidated Income Statement	5
Condensed Consolidated Statement of Comprehensive Income	6
Condensed Consolidated Statement of Financial Position	7
Condensed Consolidated Statement of Changes in Equity	9
Condensed Consolidated Statement of Cash Flows	10
Notes to the Condensed Consolidated Financial Statements	11
Management Discussion and Analysis	24
Other Information	29
Other information	29

Corporate Information

Board of Directors

Executive Directors

Mr. Chung Wai Ping (Chairman)

Mr. Wong Ka Wing

Mr. Chung Ming Fat

Mr. Leung Yiu Chun (Chief Executive Officer)

Ms. Wong Fun Ching Mr. Ho Yuen Wah

Non-executive Directors

Mr. Fong Siu Kwong

Mr. Chan Yue Kwong, Michael

Independent non-executive Directors

Mr. Li Tze Leung

Professor Chan Chi Fai, Andrew

Mr. Mak Hing Keung, Thomas

Mr. Ng Yat Cheung

Company Secretary

Mr. Leung Yiu Chun FCCA, FCPA

Authorised Representatives

Mr. Leung Yiu Chun

Mr. Ho Yuen Wah

Members of Audit Committee

Mr. Mak Hing Keung, Thomas (Chairman)

Mr. Li Tze Leung

Professor Chan Chi Fai, Andrew

Mr. Chan Yue Kwong, Michael

Members of Nomination Committee

Professor Chan Chi Fai, Andrew (Chairman)

Mr. Ng Yat Cheung

Mr. Chan Yue Kwong, Michael

Members of Remuneration Committee

Mr. Li Tze Leung (Chairman)

Mr. Fong Siu Kwong

Mr. Mak Hing Keung, Thomas

Registered Office

Cricket Square, Hutchins Drive P.O. Box 2681, Grand Cayman KY1-1111, Cayman Islands

Principal Place of Business in Hong Kong

No. 18 Dai Fat Street

Tai Po Industrial Estate

Tai Po, New Territories, Hong Kong

Principal Share Registrar

Butterfield Fulcrum Group (Cayman) Limited Butterfield House, 68 Fort Street P.O. Box 705, Grand Cayman KY1-1107, Cayman Islands

Hong Kong Branch Share Registrar

Computershare Hong Kong Investor Services Limited Shops 1712–16, 17th Floor, Hopewell Centre 183 Queen's Road East Wanchai, Hong Kong

Principal Bankers

Bank of China (Hong Kong) Limited Bank of East Asia, Limited BNP Paribas, Hong Kong Branch DBS Bank (Hong Kong) Limited Deutsche Bank AG, Hong Kong Branch Hang Seng Bank Limited Standard Chartered Bank (Hong Kong) Limited

Principal Auditors

Ernst & Young

Stock Code

573

Website

www.taoheung.com.hk

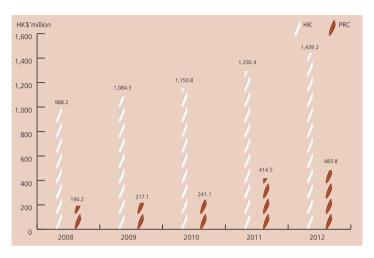
Financial Highlights

Key Financial Ratios	Notes	Six months e 2012 (Unaudited) HK\$'000	nded 30 June 2011 (Unaudited) HK\$'000	% Change Increase/ (Decrease)
Performance Revenue EBITDA Profit attributable to owners of the parent Gross profit margin Net profit margin	1	1,923,019 285,913 138,835 15.9% 7.2%	1,706,927 259,683 125,310 16.7% 7.3%	12.7% 10.1% 10.8% (4.8%) (1.4%)
		HK cents	HK cents	
Per Share Data Earnings per share – Basic – Dilutive Interim dividend per share		13.62 13.59 6.20	12.33 12.28 6.20	10.5% 10.7%
		30 June 2012 (Unaudited) HK\$'000	31 December 2011 (Audited) HK\$'000	% Change Increase/ (Decrease)
Total assets Net assets Cash and cash equivalents Net cash	2	1,995,397 1,473,286 281,877 249,361	1,950,855 1,395,732 311,445 289,577	2.3% 5.6% (9.5%) (13.9%)
Liquidity and Gearing Current ratio Quick ratio Gearing ratio	3 4 5	1.1 0.9 2.3%	1.2 1.0 1.6%	(8.3%) (10.0%) 43.8%
		HK cents	HK cents	
Per Share Data Net assets per share Net cash per share	6 7	144.21 24.41	137.20 28.47	5.1% (14.3%)

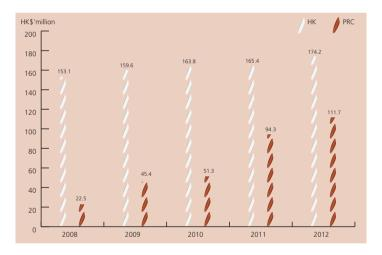
Notes:

- 1. Net profit margin is calculated as net profit attributable to owners of the parent divided by revenue.
- 2. Net cash is cash and cash equivalents less interest-bearing bank borrowings.
- 3. Current ratio is calculated as current assets divided by current liabilities.
- 4. Quick ratio is calculated as current assets less inventories divided by current liabilities.
- 5. Gearing ratio is calculated as total debt (interest-bearing bank borrowings and finance lease payables) divided by total equity attributable to owners of the parent.
- 6. Net assets per share is calculated based on the number of 1,021,611,000 shares (31 December 2011: 1,017,293,000 shares).
- 7. Net cash per share is calculated based on the number of 1,021,611,000 shares (31 December 2011: 1,017,293,000 shares).

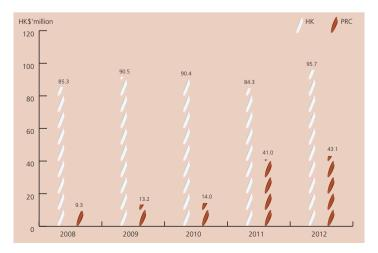
Turnover for the six months ended 30 June



EBITDA for the six months ended 30 June



Profit attributable to owners of the parent for the six months ended 30 June



Condensed Consolidated Income Statement

For the six months ended 30 June 2012

Interim Results (Unaudited)

The board (the "Board") of directors of Tao Heung Holdings Limited (the "Company"), together with its subsidiaries (collectively the "Group"), hereby announces the unaudited condensed consolidated interim results of the Group for the six months ended 30 June 2012 together with comparative figures for the corresponding period in 2011. These interim condensed consolidated financial statements for the six months ended 30 June 2012 have not been audited, but have been reviewed by the Audit Committee of the Company.

	Notes	Six months er 2012 (Unaudited) HK\$'000	nded 30 June 2011 (Unaudited) HK\$'000
REVENUE	5	1,923,019	1,706,927
Cost of sales		(1,618,086)	(1,421,888)
Gross profit		304,933	285,039
Other income and gains Selling and distribution costs Administrative expenses Finance costs	5	11,078 (39,346) (102,281) (77)	15,046 (42,532) (98,329) (138)
PROFIT BEFORE TAX	7	174,307	159,086
Income tax expense	8	(33,418)	(31,816)
PROFIT FOR THE PERIOD		140,889	127,270
Attributable to: Owners of the parent Non-controlling interests		138,835 2,054 140,889	125,310 1,960 127,270
EARNINGS PER SHARE ATTRIBUTABLE TO ORDINARY		110,005	127,270
EQUITY HOLDERS OF THE PARENT - Basic	10	HK13.62 cents	HK12.33 cents
– Diluted	10	HK13.59 cents	HK12.28 cents

Details of the dividend payable and proposed for the period are disclosed in note 9 to this report.

Condensed Consolidated Statement of Comprehensive Income For the six months ended 30 June 2012

	Six months ended 30 June			
	2012 (Unaudited) HK\$'000	2011 (Unaudited) HK\$'000		
PROFIT FOR THE PERIOD	140,889	127,270		
Other comprehensive income/(loss) for the period Exchange differences on translation of				
foreign operations	(1,055)	13,525		
TOTAL COMPREHENSIVE INCOME FOR THE PERIOD	139,834	140,795		
Attributable to:				
Owners of the parent	137,757	138,715		
Non-controlling interests	2,077	2,080		
TOTAL COMPREHENSIVE INCOME FOR THE PERIOD	139,834	140,795		

Condensed Consolidated Statement of Financial Position

As at 30 June 2012

	Notes	30 June 2012 (Unaudited) HK\$'000	31 December 2011 (Audited) HK\$'000
NON-CURRENT ASSETS			
Property, plant and equipment	11	1,108,321	1,031,228
Prepaid land lease payments		54,299	19,354
Investment properties	11	8,540	8,540
Goodwill	12	38,849	38,239
Interests in associates		7,765	3,316
Biological assets		2,339	2,803
Deferred tax assets		62,159	62,934
Rental deposits		97,140	94,278
Deposits for purchases of property, plant and equipment		56,071	38,148
Other deposits		1,648	1,648
Total non-current assets		1,437,131	1,300,488
CURRENT ASSETS			
Inventories		119,431	134,833
Biological assets		8,735	9,269
Trade receivables	13	25,593	25,720
Prepayments, deposits and other receivables		107,851	82,306
Tax recoverable		2,288	3,823
Pledged deposits		12,491	11,914
Restricted cash		-	71,057
Cash and cash equivalents		281,877	311,445
Total current assets		558,266	650,367
CURRENT LIABILITIES			
Trade payables	14	135,444	179,271
Other payables and accruals		289,456	299,171
Interest-bearing bank borrowings		32,516	21,868
Finance lease payables		311	323
Due to a non-controlling shareholder of subsidiary		60	60
Tax payable		39,441	26,764
Total current liabilities		497,228	527,457
NET CURRENT ASSETS		61,038	122,910
TOTAL ASSETS LESS CURRENT LIABILITIES		1,498,169	1,423,398

Condensed Consolidated Statement of Financial Position (continued) As at 30 June 2012

	Notes	30 June 2012 (Unaudited) HK\$'000	31 December 2011 (Audited) HK\$'000
NON-CURRENT LIABILITIES Finance lease payables Due to non-controlling shareholders of subsidiaries Deferred tax liabilities		547 11,356 12,980	621 11,391 15,654
Total non-current liabilities		24,883	27,666
Net assets		1,473,286	1,395,732
EQUITY Equity attributable to owners of the parent Issued capital Reserves Proposed dividend	9	102,161 1,290,199 63,340	101,729 1,209,633 67,141
Non-controlling interests		1,455,700 17,586	1,378,503 17,229
Total equity		1,473,286	1,395,732

Condensed Consolidated Statement of Changes in Equity

For the six months ended 30 June 2012

Attributable to owners of the parent

	Note	Issued capital (Unaudited) HK\$'000	Share premium (Unaudited) HK\$'000	Capital reserve (Unaudited) HK\$'000	Other reserve (Unaudited) HK\$'000	Share option reserve (Unaudited) HK\$'000	Capital redemption reserve (Unaudited) HK\$'000	Exchange fluctuation reserve (Unaudited) HK\$'000	Retained profits (Unaudited) HK\$'000	Proposed dividends (Unaudited) HK\$'000	Total (Unaudited) HK\$'000	Non- controlling interests (Unaudited) HK\$'000	Total equity (Unaudited) HK\$'000
At 1 January 2011		101,614	316,526	110,748	21,136	19,206	9	38,363	556,729	64,017	1,228,348	2,898	1,231,246
Profit for the period Other comprehensive income for the period Exchange difference on		-	-	-	-	-	-	-	125,310	-	125,310	1,960	127,270
translation of foreign operations		-	-	-	-	-	-	13,405	-	-	13,405	120	13,525
Total comprehensive income													
for the period		-	-	-	-	-	-	13,405	125,310	-	138,715	2,080	140,795
Equity-settled share option arrangements		-	-	-	-	743	-	-	-	-	743	-	743
Issue of shares		79	2,689	-	-	(1,519)	-	-	-	-	1,249	-	1,249
Acquisition of subsidiaries		-	-	-	-	-	-	-	-	-	-	5,875	5,875
Acquisition of non-controlling interests		-	-	-	(1,358)	-	-	-	-	-	(1,358)	(176)	(1,534
Dividend paid to a non-controlling													
shareholder of subsidiaries		-	-	-	_	-	_	_	-	-	_	(1,920)	(1,920
Final 2010 dividend	9	_	_	_	_	_	_	_	(49)	(64,017)	(64,066)	_	(64,066
Proposed interim 2011 dividend	9	-	-	-	-	-	-	-	(63,067)	63,067	-	-	-
At 30 June 2011		101,693	319,215	110,748	19,778	18,430	9	51,768	618,923	63,067	1,303,631	8,757	1,312,388
At 1 January 2012		101,729	320,471	110,748	19,778	17,720	9	59,202	681,705	67,141	1,378,503	17,229	1,395,732
Profit for the period Other comprehensive income for the period		-	-	-	-	-	-	-	138,835	-	138,835	2,054	140,889
Exchange difference on translation of foreign operations		-	-	-	-	-	-	(1,078)	-	-	(1,078)	23	(1,055
Total comprehensive income for the period		-	-	-	-	-	-	(1,078)	138,835	-	137,757	2,077	139,834
Issue of shares Dividend paid to a non-controlling		432	14,749	-	-	(8,315)	-	-	-	-	6,866	-	6,866
shareholder of subsidiary									_	_		(1,720)	(1,720
Final 2011 dividend	9	_	_	_	_	_	_	_	(285)	(67,141)	(67,426)	(1,720)	(67,426
Proposed interim 2012 dividend	9	-	-	-	-	-	-	-	(63,340)	63,340	(07,420)	-	\U1, 4 20
At 30 June 2012		102,161	335,220*	110,748*	19,778*	9,405*	9*	58,124*	756,915*	63,340	1,455,700	17,586	1,473,286

^{*} These reserve accounts comprise the consolidated reserves of HK\$1,290,199,000 (31 December 2011: HK\$1,209,633,000) in the condensed consolidated statement of financial position.

Condensed Consolidated Statement of Cash Flows

For the six months ended 30 June 2012

	Six months e 2012 (Unaudited) HK\$'000	nded 30 June 2011 (Unaudited) HK\$'000
Net cash flows from operating activities	205,231	223,773
Net cash flows used in investing activities	(183,107)	(172,984)
Net cash flows used in financing activities	(51,728)	(58,308)
NET DECREASE IN CASH AND CASH EQUIVALENTS	(29,604)	(7,519)
Cash and cash equivalents at beginning of period Effect of foreign exchange rate change, net	311,445 36	332,655 5,672
CASH AND CASH EQUIVALENTS AT END OF PERIOD	281,877	330,808
ANALYSIS OF BALANCES OF CASH AND CASH EQUIVALENTS Cash and bank balances Non-pledged time deposits with original maturity of less than six months when acquired	281,877 -	330,808 65,381
Cash and cash equivalents as stated in the condensed consolidated statement of financial position Non-pledged time deposits with original maturity of more than three months when acquired	281,877	396,189 (65,381)
	281,877	330,808

For the six months ended 30 June 2012

1. CORPORATE INFORMATION

The Company was incorporated in the Cayman Islands on 29 December 2005 as an exempted company with limited liability under the Companies Law, Cap. 22 (Law 3 of 1961, as consolidated and revised) of the Cayman Islands. The registered office of the Company is located at Cricket Square, Hutchins Drive, P.O. Box 2681, Grand Cayman KY1-1111, Cayman Islands and its principal place of business in Hong Kong is located at No. 18 Dai Fat Street, Tai Po Industrial Estate, Tai Po, New Territories, Hong Kong.

During the period, the Group was involved in the following principal activities:

- restaurant operations and provision of food catering services
- bakery operations
- production, sale and distribution of food products related to its restaurant operations
- poultry farm operations

2. BASIS OF PRESENTATION AND PREPARATION

The unaudited interim condensed consolidated financial statements for the six months ended 30 June 2012 (the "Interim Financial Statements") have been prepared in accordance with the Hong Kong Accounting Standard ("HKAS") 34 *Interim Financial Reporting* issued by the Hong Kong Institute of Certified Public Accountants (the "HKICPA") and the applicable disclosure requirements of Appendix 16 of the Rules Governing the Listing of Securities on The Stock Exchange of Hong Kong Limited (the "Listing Rules").

The unaudited Interim Financial Statements do not include all the information and disclosures required in the annual financial statements, and should be read in conjunction with the Group's annual financial statements for the year ended 31 December 2011.

3. ACCOUNTING POLICIES

The accounting policies adopted in the preparation of the Interim Financial Statements are consistent with those used in the financial statements of the Group for the year ended 31 December 2011, except for the adoption of the following new and revised Hong Kong Financial Reporting Standards ("HKFRSs"), which are effective for the Group's accounting period beginning on or after 1 January 2012.

HKFRS 1 Amendments Amendments to HKFRS 1 First-time Adoption of Hong Kong Financial

Reporting Standards – Severe Hyperinflation and Removal of Fixed Dates

for First-time Adopters

HKFRS 7 Amendments Amendments to HKFRS 7 Financial Instruments:

Disclosures – Transfers of Financial Assets

HKAS 12 Amendments Amendments to HKAS 12 Income Taxes – Deferred Tax:

Recovery of Underlying Assets

The adoption of these new and revised HKFRSs has had no significant financial effect on these unaudited Interim Financial Statements and there have been no significant changes to the accounting policies applied in these unaudited Interim Financial Statements.

3. ACCOUNTING POLICIES (continued)

The Group has not applied the following new and revised HKFRSs, that have been issued but are not yet effective, in these unaudited Interim Financial Statements.

HKFRS 1 Amendments Amendments to HKFRS 1 First-time Adoption of Hong Kong Financial

Reporting Standards – Government Loans²

HKFRS 7 Amendments Amendments to HKFRS 7 Financial Instruments: Disclosures – Offsetting

Financial Assets and Financial Liabilities²

HKFRS 9 Financial Instruments⁴

HKFRS 10 Consolidated Financial Statements²

HKFRS 11 Joint Arrangements²

HKFRS 12 Disclosure on Interests in Other Entities²

HKFRS 13 Fair Value Measurement²

HKAS 1 Amendments Presentation of Financial Statements – Presentation of Items of Other

Comprehensive Income¹

HKAS 19 (2011) Employee Benefits²

HKAS 27 (2011) Separate Financial Statements²

HKAS 28 (2011) Investments in Associates and Joint Ventures²

HKAS 32 Amendments Amendment to HKAS 32 Financial Instruments: Presentation – Offsetting

Financial Assets and Financial Liabilities³

HK(IFRIC)-Int 20 Stripping Costs in the Production Phase of a Surface Mine²
Annual Improvements Amendments to a number of HKFRSs issued in June 2012²

2009–2011 Cycle

- ¹ Effective for annual periods beginning on or after 1 July 2012
- ² Effective for annual periods beginning on or after 1 January 2013
- Effective for annual periods beginning on or after 1 January 2014
- ⁴ Effective for annual periods beginning on or after 1 January 2015

The Group is in the process of making an assessment of the impact of these new and revised HKFRSs upon initial application but is not yet in a position to state whether these new and revised HKFRSs would have a significant impact on the Group's results of operations and financial position.

For the six months ended 30 June 2012

4. OPERATING SEGMENT INFORMATION

The Group is principally engaged in the provision of food catering services through a chain of restaurants. Information reported to the Group's chief operating decision maker (i.e. the chief executive officer) for the purpose of resources allocation and performance assessment, focuses on the operation results of the Group as a whole as the Group's resources are integrated and no discrete operating segment financial information is available. Accordingly, no operating segment information is presented.

Geographical information

The following tables present revenue from external customers for the six months ended 30 June 2012 and 2011 and certain non-current asset information as at 30 June 2012 and 31 December 2011, by geographic area.

(a) Revenue from external customers

	Six months ended 30 June		
	2012	2011	
	(Unaudited)	(Unaudited)	
	HK\$'000	HK\$'000	
Hong Kong	1,439,220	1,292,405	
Mainland China	483,799	414,522	
	1,923,019	1,706,927	

The revenue information above is based on the location of the customers.

(b) Non-current assets

	30 June 2012 (Unaudited) HK\$'000	31 December 2011 (Audited) HK\$'000
Hong Kong Mainland China	587,902 688,282	541,220 600,408
	1,276,184	1,141,628

The non-current asset information above is based on the location of assets and excludes financial instruments and deferred tax assets.

For the six months ended 30 June 2012

5. REVENUE, OTHER INCOME AND GAINS

Revenue, which is also the Group's turnover, represents gross revenue from restaurant, bakery and poultry farm operations, net of relevant business tax and allowances for trade discounts.

An analysis of revenue, other income and gains is as follows:

	Six months ended 30 June		
	2012 (Unaudited) HK\$'000	2011 (Unaudited) HK\$'000	
REVENUE			
Restaurant and bakery operations	1,822,970	1,617,938	
Sale of food	100,049	88,989	
	1,923,019	1,706,927	
OTHER INCOME AND GAINS			
Bank interest income	466	1,912	
Gross rental income from investment properties	246	233	
Sponsorship income	3,015	1,623	
Gain on disposal of items of property, plant and equipment, net	148	7,974	
Others	7,203	3,304	
	11,078	15,046	

6. FINANCE COSTS

	Six months ended 30 June		
	2012 (Unaudited) HK\$'000	2011 (Unaudited) HK\$'000	
Interest on bank loans wholly repayable – Within five years – Beyond five years Interest on finance leases	60 7 10	128 7 3	
Total interest expense on financial liabilities not at fair value through profit or loss	77	138	

7. PROFIT BEFORE TAX

The Group's profit before tax is arrived at after charging/(crediting):

	Six months ended 30 June 2012 2 (Unaudited) (Unaudi HK\$'000 HK\$'	
Gross and net rental income from investment properties	(246)	(233)
Employee benefit expenses (including directors' remuneration): Salaries and bonuses Retirement benefit scheme contributions	494,396	432,508
(defined contribution schemes) Equity-settled share option expense	28,966 -	24,021 743
	523,362	457,272
Cost of inventories sold Depreciation Amortisation of land lease payments	641,796 111,127 402	565,730 100,279 180
Lease payments under operating leases in respect of land and buildings: Minimum lease payments Contingent rents	133,669 7,065	117,379 5,391
	140,734	122,770
Foreign exchange differences, net Gain on disposal of items of property, plant and equipment, net Write-off of items of property, plant and equipment	774 (148) 270	(1,954) (7,974) 6,993

For the six months ended 30 June 2012

8. INCOME TAX

Hong Kong profits tax has been provided at the rate of 16.5% (2011: 16.5%) on the estimated assessable profits arising in Hong Kong for the six months ended 30 June 2012. Taxes on profits assessable elsewhere have been calculated at the rates of tax prevailing in the jurisdictions in which the Group operates.

	Six months ended 30 June		
	2012	2011	
	(Unaudited)	(Unaudited)	
	HK\$'000	HK\$'000	
Current – Hong Kong			
Charge for the period	18,527	14,710	
Current – Elsewhere	12,973	9,200	
Deferred	1,918	7,906	
Total tax charge for the period	33,418	31,816	

9. DIVIDEND

	Six months ended 30 June	
	2012 (Unaudited) HK\$'000	2011 (Unaudited) HK\$'000
Additional 2011 final – HK6.60 cents (2010: HK6.30 cents) Proposed interim – HK6.20 cents	285	49
(2011: HK6.20 cents) per ordinary share	63,340	63,067
	63,625	63,116

The proposed dividend for the period under review has been approved at the Company's board meeting held on 23 August 2012.

For the six months ended 30 June 2012

10. EARNINGS PER SHARE

The calculation of the basic earnings per share amounts is based on the unaudited consolidated profit for the six months ended 30 June 2012 attributable to ordinary equity holders of the parent, and the weighted average number of ordinary shares of 1,019,143,253 (2011: 1,016,327,492) in issue during the period under review.

The calculation of the diluted earnings per share amounts is based on the unaudited consolidated profit for the six month ended 30 June 2012 attributable to ordinary equity holders of the parent. The weighted average number of ordinary shares used in the calculation is the number of ordinary shares in issue during the period, as used in the basic earnings per share calculation, and the weighted average number of ordinary shares assumed to have been issued at no consideration on the deemed exercise or conversion of the Pre-IPO Share Option Scheme.

The calculations of basic and diluted earnings per share are based on:

	Six months ended 30 June	
	2012 (Unaudited) HK\$'000	2011 (Unaudited) HK\$'000
Earnings Profit attributable to ordinary equity holders of the parent, used in the basic earnings per share calculation	138,835	125,310
	Number 2012	of shares
Shares Weighted average number of ordinary shares in issue during the period used in the basic earnings per share calculation	1,019,143,253	1,016,327,492
Effect of dilution – weighted average number of ordinary shares: Share options	2,772,988	4,120,107
	1,021,916,241	1,020,447,599

11. PROPERTY, PLANT AND EQUIPMENT AND INVESTMENT PROPERTIES

During the six months ended 30 June 2012, additions of property, plant and equipment and investment properties amounted to HK\$250,340,000 in aggregate (2011: HK\$147,119,000).

As at 30 June 2012, leasehold land and buildings with net book value of approximately HK\$55,891,000 (31 December 2011: HK\$56,323,000) were pledged to secure banking facilities granted to the Group.

As at 30 June 2012, the Group's investment properties with a total carrying amount of HK\$7,340,000 (31 December 2011: HK\$7,340,000) were pledged to secure banking facilities granted to the Group.

For the six months ended 30 June 2012

12. GOODWILL

	30 June 2012 (Unaudited) HK\$'000	31 December 2011 (Audited) HK\$'000
Carrying amount at 1 January Acquisition of subsidiaries (note 19) Exchange realignment	38,239 - 610	22,020 15,504 715
	38,849	38,239

13. TRADE RECEIVABLES

The Group's trading terms with its customers are mainly on cash and credit card settlement. The Group seeks to maintain strict control over its outstanding receivables to minimise credit risk. Overdue balances are reviewed regularly by senior management. In view of the aforementioned and the fact that the Group's trade receivables relate to a large number of diversified customers, there is no significant concentration of credit risk. The Group does not hold any collateral or other credit enhancements over its trade receivable balances. Trade receivables are non-interest-bearing.

An aged analysis of the trade receivables as at the end of the reporting period, based on the payment due date and that are not considered to be impaired, is as follows:

	30 June 2012 (Unaudited) HK\$'000	31 December 2011 (Audited) HK\$'000
Neither past due nor impaired Less than 1 month past due 1 to 3 months past due Over 3 months past due	12,660 6,814 3,465 2,654	13,778 7,525 3,682 735
	25,593	25,720

For the six months ended 30 June 2012

14. TRADE PAYABLES

An aged analysis of the trade payables as at the end of the reporting period, based on the invoice date, is as follows:

	30 June 2012	31 December 2011
	(Unaudited) HK\$'000	(Audited) HK\$'000
Within 1 month	116,107	162,295
1 to 2 months	16,323	8,927
2 to 3 months	462	3,099
Over 3 months	2,552	4,950
	135,444	179,271

The trade payables are non-interest-bearing and generally have payment terms within 60 days.

15. CONTINGENT LIABILITIES

	30 June	31 December
	2012	2011
	(Unaudited)	(Audited)
	HK\$'000	HK\$'000
Bank guarantees given in lieu of utility and property rental deposits	28,363	26,249

16. OPERATING LEASE ARRANGEMENTS

(i) As lessor

The Group leases its investment properties to third parties under operating lease arrangements with lease negotiated for terms ranging from two to three years.

At the end of the reporting period, the Group had total future minimum lease receivables under non-cancellable operating leases with its tenants falling due as follows:

	30 June 2012 (Unaudited)	31 December 2011 (Audited)
Within one year	HK\$'000	HK\$'000 6

For the six months ended 30 June 2012

16. OPERATING LEASE ARRANGEMENTS (continued)

(ii) As lessee

The Group leases certain of its office premises and restaurant and bakery properties under operating lease arrangements with lease terms ranging from two to fifteen years and certain of the leases comprise renewal options.

At the end of the reporting period, the Group had total future minimum lease payments under non-cancellable operating leases falling due as follows:

	30 June 2012 (Unaudited) HK\$'000	31 December 2011 (Audited) HK\$'000
Within one year In the second to fifth years, inclusive Beyond five years	233,522 444,655 331,767	238,326 393,876 184,269
	1,009,944	816,471

The operating leases of certain restaurant and bakery properties also call for additional rentals, which will be based on certain percentage of revenue of the operation being undertaken therein pursuant to the terms and conditions as stipulated in the respective rental agreements. As the future revenue of these restaurants could not be accurately determined as at the end of the reporting period, the relevant contingent rental has not been included.

17. COMMITMENTS

In addition to the operating lease commitments detailed in note 16(ii) above, the Group had the following capital commitments as at the end of the reporting period:

	30 June	31 December
	2012	2011
	(Unaudited)	(Audited)
	HK\$'000	HK\$'000
Contracted but not provided for:		
Property, plant and equipment	64,374	76,423

For the six months ended 30 June 2012

18. CONNECTED AND RELATED PARTY TRANSACTIONS

In addition to the transactions and balances detailed elsewhere in these financial statements, the Group had the following material transactions with connected and related parties during the period:

(a) Transactions with connected and related parties

Particulars of significant transactions between the Group and connected and related parties are summarised as follows:

		Six months ended 30 June 2012 2011 (Unaudited) (Unaudited)	
	Notes	HK\$'000	HK\$'000
Purchases of food and other operating items Skybest International Investment			
Enterprise Limited ("Skybest") Rental expense to a related party	(i) & (ii) (iii)	- 48	967 48

Notes:

- (i) Skybest was a non-wholly owned subsidiaries of the Company and a connected person of the Company as Café de Coral Holdings Limited, a substantial shareholder (as such term is defined under the Listing Rules) of the Company, held 20% of the issued share capital of Skybest. As at 31 January 2011, the Group acquired remaining 20% interests from the then shareholder. Since then, Skybest become an indirect wholly-owned subsidiary of the Company.
- (ii) The purchase of food and other operating items are charged based on terms and conditions negotiated on an individual basis.
- (iii) The rental expense to a related party, Madam Chan Sai Ying, who is the spouse of Mr. Chung Wai Ping, was charged based on mutually agreed terms at a monthly fixed amount of HK\$4,000 (2011: HK\$4,000).

The connected and related party transactions as disclosed above also constitute continuing connected transaction as defined in Chapter 14A of the Listing Rules.

(b) Key management compensation

	Six months ended 30 June	
	2012 (Unaudited) HK\$'000	2011 (Unaudited) HK\$'000
Short term employee benefits Post-employment benefits	2,486 36	2,190 34
	2,522	2,224

19. BUSINESS COMBINATIONS

On 30 December 2010, the Group entered into agreements with Guangzhou Baixing Pasturage and Feed Co., Ltd. ("Baixing"), Guangzhou Rongli Poultry Co., Ltd. ("Rongli") and Guangzhou Yisheng Poultry Co., Ltd. ("Yisheng") (collectively the "Baixing Group") to acquire a 70% equity interest of the Baixing Group at a total consideration of RMB38,000,000 (approximately HK\$44,422,000) (the "Acquisition") effective from 1 January 2011. In the opinion of the directors, the Acquisition (i) enables the Group to expand into the upstream part of the supply chain while at the same time benefiting from the profits generated from the poultry farm operations; (ii) provides a stable supply of chicken to meet the increasing demand for poultry products as a result of the Group's business expansion; and (iii) ensures high quality and safety standards of poultry products as these products are bred, fed and processed by the Group's subsidiaries.

The fair values of the identifiable assets and liabilities of the Baixing Group as at the date of the Acquisition were as follows:

Fair

	value recognised on acquisition HK\$'000
Property, plant and equipment	74,232
Biological assets	14,853
Inventories	4,199
Trade receivables	9,282
Prepayments, deposits and other receivables	6,376
Cash and bank balances	6,030
Trade payables	(9,066)
Other payables and accruals	(61,457)
Tax payable	(27)
Deferred tax liabilities	(3,110)
Non-controlling interests	(12,394)
Total identifiable net assets at fair values	28,918
Goodwill on acquisition (note 12)	15,504
Satisfied by cash	44,422

For the six months ended 30 June 2012

19. BUSINESS COMBINATIONS (continued)

An analysis of the cash flows in respect of the Acquisition is as follows:

	HK\$'000
Cash consideration Cash and bank balances acquired	(44,422) 6,030
Net outflow of cash and cash equivalent included in cash flows from investing activities Transaction costs of the Acquisition included in cash flows from operating activities	(38,392) (1,408)
	(39,800)

Since the Acquisition, Baixing Group contributed HK\$40,617,000 to the Group's revenue and HK\$5,090,000 to the consolidated profit for the period ended 30 June 2011.

20. ACQUISITION OF ADDITIONAL INTEREST IN A SUBSIDIARY WITHOUT CHANGE OF CONTROL

On 31 January 2011, the Group acquired an additional 20% of the issued shares of Skybest for a purchase consideration of HK\$1,534,000. The carrying amount of the non-controlling interests in Skybest on the date of acquisition was HK\$176,000. The Group recognised a decrease in non-controlling interest of HK\$176,000 and a decrease in equity attributable to owners of the Company of HK\$1,358,000.

21. EVENT AFTER THE REPORTING PERIOD

There has been no material event after the end of the reporting period which requires disclosure in this report.

Management Discussion and Analysis

Business Review

The Board is pleased to announce the Group's unaudited interim results for the six months ended 30 June 2012. Over the past six months, the Group continued to achieve steady growth despite increasingly challenging conditions in Hong Kong and Mainland China as economic growth and consumer confidence were affected by the sluggish world economy.

During the reporting period, the Group employed a number of promotional campaigns, including the renowned "HK\$1 Chicken" promotion to draw in customers and stimulate their willingness to spend within an expanded network of restaurants. Indicative of the promotions' success, the Group achieved a new record of approximately 3.5 million and 0.8 million patrons per month in Hong Kong and Mainland China respectively.

While operating expenses, including food and labour have stabilised, the management has nevertheless been unrelenting in its efforts to control all expenditures. Hence, further automation to reduce reliance on labour and workflow re-engineering were practiced to protect the profitability of the Group. Having acquired a poultry farm in Mainland China back in January 2011 as part of efforts to establish a vertically integrated food supply network, the farm has subsequently helped the Group contain food costs. What is more, with both logistics centres in Dongguan and Tai Po fully operational, they have been essential for helping raise the Group's overall efficiency and realise satisfactory profit growth during the review period.

Financial results

The Group's total revenue increased by 12.7% year on year to approximately HK\$1,923.0 million owing to the opening of four new restaurants and three Tai Cheong Bakery outlets in Hong Kong and one new shop in Mainland China during the period, as well as very positive demand for several promotions introduced in both Hong Kong and Mainland China. EBITDA increased by 10.1% to HK\$285.9 million, up from HK\$259.7 million recorded in the first half of last year. Profit attributable to owners of the parent amounted to HK\$138.8 million, rising 10.8% from HK\$125.3 million in 2011.

The Board has proposed an interim dividend of HK6.2 cents per share for the six months ended 30 June 2012, representing a dividend payout ratio of 45.5%. The management intends to retain surplus cash for strategic expansion in Mainland China.

Hong Kong operations

The Group continued to generate healthy returns from the Hong Kong market, with revenue rising by 11.4% year on year to HK\$1,439.2 million. The gains were the result of same store sales growth of around 2.0% combined with the further opening of four restaurants, thus bringing the total network of restaurants in Hong Kong to 73 as at 30 June 2012. Moreover, a number of marketing campaigns and tailored product promotions proved highly effective at both maintaining patrons and raising the average amount spent by customers, a particularly significant achievement given that the current economic climate has steadily eroded consumers' confidence.

As at the reporting period, profit attributable to owners of the parent rose by 13.5% year on year to HK\$95.7 million (2011: HK\$84.3 million). If a one-time gain on the disposal of property of around HK\$8.0 million that was recorded in the corresponding period of last year was excluded, profit attributable to owners of the parent would in fact have risen by an exceptional 25.4% year on year. This further substantiates that Tao Heung's operation mode can be highly defensive during poor economic conditions, encompassing the vigorous use of promotions that are balanced by effective cost control measures employed by the management.

It is worth noting that the management has continued to bolster the Tai Cheong Bakery operation with the opening of three outlets during the review period, thus bringing the total store count to 19 as at 30 June 2012. Helping sustain such network growth, along with benefit from lower costs and higher efficiency is a bakery centre that is found in the Tai Po Logistics Centre, which has been operational since January 2011.

Mainland China operations

The Mainland China economy has expanded at a reduced pace since the European sovereign-debt crisis and lacklustre employment and economic performance in the United States have led to lower demand for Chinese-made goods. With the manufacturing industry directly impacted, this has in turn shaken consumer confidence and resultantly impaired the food catering sector. The environment is further deteriorated by the stringent control over monetary policy and the restriction on public fund spending recently. Nevertheless, with the Group principally catering for middle to high income households, as well as the fast growing banquet and wedding markets, the Mainland China operation was still able to post healthy business growth.

As at the end of the reporting period, revenue from the Mainland China operations topped HK\$483.8 million up 16.7% year on year, which was due to the further strengthening of the Group's presence in the country. The Group enjoyed continuous revenue growth after opening one new restaurant during the period together with two restaurants opened in the second half of last year. What is more, there was an overall increase in customer traffic, which clearly suggests consumers' appreciation for Tao Heung's reasonable prices, food safety and quality, as well as their confidence in the Tao Heung brand. Underscoring such confidence, the Group recently placed fourth in the "2011 China Top 100 Catering Enterprises" ranking, which reflects the Group's strengths in financial performance, brand recognition and network coverage.

As at 30 June 2012, EBITDA rose by 18.4% year on year to HK\$111.7 million. If the poultry farm that was acquired in 2011 was excluded, EBITDA would have risen by 20.2% to HK\$106.2 million. Profit attributable to owners of the parent rose moderately to HK\$43.1 million (2011: HK\$41.0 million). This slower profit growth was partly due to an increase in cost of labour, which has risen by roughly 7.2% resulting from current labour legislation and insurance requirements, together with the result of increased investment in business expansion that has been in full swing since the second half last year. The management is confident that such hindrance on profit growth will be temporary, given that the operation of new stores normally requires one to two years' time to mature. As at 30 June 2012, the Mainland China operation consists of 18 restaurants with eight more restaurants anticipated to be added by the end of 2012.

Logistics centres

The Group has been able to increase its reliance on the Tai Po and Dongguan logistics centres as both facilities have continued to quickly expand production, realise greater economies of scale and deliver more food supply to the Group's restaurants, while ensuring the highest food safety.

As at 30 June 2012, output at the Dongguan Logistics Centre reached 860 tonnes per month and is on target to top 1,000 tonnes per month by year end. In respect of the Tai Po Logistics Centre, which only commenced operation in January 2011, the facility is already achieving a monthly output of 930 tonnes and is also targeted to reach an output of 1,000 tonnes per month by the end of 2012. The centres supply pre-packaged and festive products such as dim sums and mooncakes, and enable the Group to explore more peripheral business opportunities, as well as open the way to potential future business expansion.

Peripheral business

The peripheral business continued to provide a steady source of revenue to the Group, amounting to HK\$100.0 million, which is a year-on-year rise of 12.4%. With respect to the poultry farm that was acquired in January 2011, the asset has ensured the Group is provided with a stable and safe supply of high quality pork and poultry, while also contributing revenue of HK\$31.0 million during the reporting period.

With the festive food business continuing to perform particularly well, the management will renew focus on developing the festive food business in line with its network expansion. Also, the management will continue to steadily explore any new opportunities in airline catering and the pre-packaged and chilled food business.

Management Discussion and Analysis (continued)

Financial resources and liquidity

The Group maintained a strong financial and liquidity position for the six months ended 30 June 2012. The total assets increased by 2.3% to approximately HK\$1,995.4 million (31 December 2011: approximately HK\$1,950.9 million) while the total equity increased by 5.6% to approximately HK\$1,473.3 million (31 December 2011: approximately HK\$1,395.7 million).

As at 30 June 2012, the Group had the cash and cash equivalents amounting to approximately HK\$281.9 million. After deducting the total interest-bearing bank borrowings of HK\$32.5 million, the Group had a net cash surplus position of approximately HK\$249.4 million. In view of its cash-rich position, the Group continues to explore any investment or business development opportunities to deploy its cash resources with an aim to enhance the Group's profitability and values to its shareholders.

As at 30 June 2012, the Group's total interest-bearing bank borrowings were increased to approximately HK\$32.5 million (31 December 2011: approximately HK\$21.9 million) during the period under review. The gearing ratio (defined as the total of interest-bearing bank borrowings and finance lease payables divided by the total equity attributable to the owners of the Company) was increased to 2.3% (31 December 2011: 1.6%).

Capital expenditure

Capital expenditure for the six months ended 30 June 2012 amounted to approximately HK\$250.3 million (2011: HK\$147.1 million) and the capital commitments as at 30 June 2012 amounted to HK\$64.4 million (31 December 2011: HK\$76.4 million). The capital expenditure was mainly for the renovation of the Group's new and existing restaurants and Tai Po Logistics Centre. It also include the purchase of property in Mainland China for the Group's restaurant operation. The capital commitment was mainly related to the renovation of the Group's new restaurants in Mainland China.

Pledge of assets

As at 30 June 2012, the Group pledged its bank deposits of approximately HK\$12.5 million, leasehold land and buildings of approximately HK\$55.9 million and investment properties of approximately HK\$7.3 million to secure the banking facilities granted to the Group.

Contingent liabilities

As at 30 June 2012, the Group had contingent liabilities in respect of bank guarantees given in lieu of rental and utility deposits amounting to approximately HK\$28.4 million (31 December 2011: approximately HK\$26.2 million).

Foreign exchange risk management

The Group's sales and purchases for the six months ended 30 June 2012 were mostly denominated in Hong Kong Dollars ("HK\$") and Renminbi ("RMB"). The RMB is not a freely convertible currency. Future exchange rates of the RMB could vary significantly from the current or historical exchange rates as a result of the controls that could be imposed by the PRC government. The exchange rates may also be affected by economic developments and political changes domestically and internationally, and the demand and supply of the RMB. The appreciation or devaluation of the RMB against HK\$ may have impact on the Group results.

The Group currently does not maintain a foreign currency hedging policy. However, the management would monitor the foreign exchange exposure and will consider hedging significant currency exposure should the need arise.

Management Discussion and Analysis (continued)

Human resources

As at 30 June 2012, the Group had 8,750 employees. In order to attract and retain the high quality staff and to enable smooth operation within the Group, the Group offered competitive remuneration packages (with reference to market conditions and individual qualifications and experience) and various in-house training courses. The remuneration packages are subject to review on a regular basis.

In addition, the Group also adopted the Pre-IPO Share Option Scheme and Share Option Scheme, where eligible employees are entitled to various share options to subscribe for the ordinary shares in the Company for their past and potential contribution to the growth of the Group. As at 30 June 2012, there are 4,730,000 outstanding options granted under the Pre-IPO Share Option Scheme which have not been exercised yet. Also, as at 30 June 2012, no options have been granted or agreed to be granted pursuant to the Share Option Scheme.

Prospects

The upcoming financial period is expected to remain challenging as the economic environment in Hong Kong and Mainland China will continue to be affected by global volatility. Nevertheless, the Group has proven time after time its ability to weather the storm and emerge even stronger. With both vertical and horizontal integration efforts continuously pursued over the years, and continuing to be bolstered, the Group has the strength and ability to sustain growth over the long term.

In respect of horizontal integration, Tao Heung presently operates 74 restaurants in Hong Kong and 20 restaurants in Mainland China, together with 19 Tai Cheong Bakery outlets, and remains on track to meeting its goal of establishing a nationwide catering network of 200 outlets, offering a variety of Chinese cuisine and baked goods by 2017. By the end of 2012, the Group aims to add another one restaurant and two bakery outlets in Hong Kong and six in the Mainland China. In the case of the latter, this will involve bridging a third new market outside Guangdong Province – Wuhan. Together with the two new shops opened in Nanning and Shenyang in August which have enjoyed a warm reception by local customers, the Group is confident in its successful expansion within Mainland China. Since the Group will open a number of new restaurants in the near future, the growth in profit attributable to owners of the parent within the PRC segment is expected to slip in the short term due to the initial investment involved though the management anticipates this contraction to be only temporary. Moreover, based on the Group's impressive track record of restaurant openings, the new investments will promptly become part of Tao Heung's ever growing revenue stream.

Ongoing consolidation of its market presence in Hong Kong and Mainland China clearly highlights the shrewdness of management to operate two state-of-the-art logistics centres in the form of the Dongguan and Tai Po facilities. Both have been essential for containing costs and supporting business growth, while they are also vital for preserving Tao Heung's excellent reputation for food hygiene and safety, representing issues that Mainland China consumers are becoming increasingly concerned with.

Further helping preserve the Group's reputation for healthy, quality dining is its poultry farm in China. While being the cornerstone of vertical integration efforts, the farm also ensures that the quality of the Group's pork and poultry supply is maintained at a high standard. The farm as well highlights the Group's foresight into food chain integration, and this competitive advantage will duly be leveraged towards exploring additional vertical integration efforts. Correspondingly, with the trial run of an animal feed factory having been completed, the management will explore the opportunity of creating an animal feed production and distribution business, representing potentially another revenue contributor in the coming years.

Management Discussion and Analysis (continued)

Fully mindful that all facets of operation must constantly be examined and refined for the benefit of the whole Group, the management sees automation as one area that requires further integration. While inflationary pressure has lessened leading to more stable food prices, ongoing escalation of labour cost, which, while having moderated in Hong Kong, has risen by roughly 7.2% in Mainland China due to government legislation and insurance requirements, represents a real concern. Hence, greater utilisation of technologies such as automated queuing, automated ordering, self-service auto-payment and prepaid cards will be called for to help alleviate such pressure, while also raise efficiency. Besides, the management firmly believes that the introduction of a prepaid card system will help promote the customer loyalty as well as encourage repeat purchases by introducing more privileges to loyal customers. Currently such a system is used by the Group's Guangzhou and Dongguan restaurants and the Shenzhen operation will be adopting the system in September of this year.

Certainly, the Group will continue to actively engage in promotions and marketing efforts – a well-proven practice for sustaining business growth on both sides of the border during economic slowdown. Among the promotions that Tao Heung will employ include an additional dish for just one dollar. The Group's existing powerful purchasing platform facilitates such bundled sales promotions, which at the same time strengthens its bargaining power on purchasing through direct consumption of raw materials. Special offers to draw customers during non-peak hours will be pursued as well, all of which will further boost customer traffic and raise income levels.

With the ongoing network expansion and satisfactory performance achieved by Tai Cheong bakery business, the management will also direct its efforts on upgrading the existing bakery centre at Tai Po Logistics Centre so as to improve the product quality and cope with future expansion.

As Tao Heung is now beginning a new decade, the Group has never been stronger. By capitalising on its breadth of attributes, ranging from vertical and horizontal integration capabilities, exceptional logistics support and high-quality food to effective promotions and inspiring leadership from a well-seasoned management team, Tao Heung looks forwards to realising further growth in the coming financial period, and in the years ahead.

Other Information

Dividend

In acknowledging continuous support from our shareholders, the Board have declared the payment of an interim dividend of HK6.20 cents per ordinary share in respect of the year ending 31 December 2012, payable on 11 October 2012 to shareholders whose names appear on the register of members of the Company on 28 September 2012.

Closure of Register of Members

The register of members of the Company will be closed from Wednesday, 3 October 2012 to Friday, 5 October 2012, both days inclusive, during which period no transfer of shares will be effected. In order to qualify for the interim dividend, all transfer documents accompanied by the relevant share certificates must be lodged for registration with the Company's branch share registrar in Hong Kong, Computershare Hong Kong Investor Services Limited, at 17th Floor, Hopewell Centre, 183 Queen's Road East, Wanchai, Hong Kong for registration not later than 4:30 p.m. on Friday, 28 September 2012.

Directors' Interests and Short Positions in Shares and Underlying Shares

As at 30 June 2012, the interests and short positions of the Directors in the shares and underlying shares of the Company or any of its associated corporations (within the meaning of Part XV of the Securities and Futures Ordinance ("SFO")), as recorded in the register maintained by the Company under Section 352 of the SFO or as notified to the Company and the Stock Exchange pursuant to the Model Code for Securities Transactions by Directors of Listed Issuers ("Model Code") were as follows:

Number of ordinary shares (long position)

Name of Directors	Notes	Personal interests	Family interests	Corporate interests	Equity derivatives	Total interests	% of total issued shares
Executive Directors							
Mr. Chung Wai Ping	(a) and (d)	_	12,174,222	377,715,689	_	389,889,911	38.16
Mr. Wong Ka Wing	(b)	5,522,679	_	103,283,124	_	108,805,803	10.65
Mr. Chung Ming Fat	(c)	_	_	56,795,068	_	56,795,068	5.56
Mr. Leung Yiu Chun		800,000	_	_	_	800,000	0.08
Ms. Wong Fun Ching		800,000	_	_	_	800,000	0.08
Mr. Ho Yuen Wah		2,000,000	_	_	_	2,000,000	0.20
Non-executive Directors							
Mr. Fong Siu Kwong		180,000	_	-	_	180,000	0.02

Notes:

- (a) 377,715,689 shares were held by Billion Era International Limited, which is wholly-owned by Mr. Chung Wai Ping.
- (b) Of these shares, 5,522,679 shares were held by Mr. Wong Ka Wing personally and 103,283,124 shares were held by Joy Mount Investments Limited, which is wholly-owned by Mr. Wong Ka Wing.
- (c) These shares were held by Whole Gain Holdings Limited, which is wholly-owned by Mr. Chung Ming Fat.
- (d) 12,174,222 shares were held by Ms. Chan Sai Ying, spouse of Mr. Chung Wai Ping.

Saved as disclosed above, as at 30 June 2012, none of the directors or chief executives had registered an interest or short position in the share of underlying shares of the Company that was required to be recorded pursuant to Section 352 of the SFO, or as otherwise notified.

Substantial Shareholders' Interests in Shares and Underlying Shares

As at 30 June 2012, the interests and short positions of every persons, other than directors or chief executive of the Company, in the shares and underlying shares of the Company, being 5% or more of the Company's issued share capital, as recorded in the register kept by the Company under Section 336 of the SFO were as follows:

Number of ordinary shares (long position)

Name of Shareholder	Notes	Directly beneficially owned	% of total issued shares
Billion Era International Limited	(a)	377,715,689	36.97
Joy Mount Investments Limited	(b)	103,283,124	10.11
Perfect Plan International Limited	(c)	102,053,976	9.99
Value Partners Limited	(d)	78,277,000	7.67
Whole Gain Holdings Limited	(e)	56,795,068	5.56

Notes:

- (a) These shares were wholly-owned by Billion Era International Limited, which is beneficially owned by Mr. Chung Wai Ping.
- (b) These shares were wholly-owned by Joy Mount Investments Limited, which is beneficially owned by Mr. Wong Ka Wing.
- (c) These shares were wholly-owned by Perfect Plan International Limited, which is an indirect wholly-owned subsidiary of Café de Coral Holdings Limited.
- (d) These shares were wholly-owned by Value Partners Limited, which is a wholly-owned subsidiary of Value Partners Group Limited.
- (e) These shares were wholly-owned by Whole Gain Holdings Limited, which is beneficially owned by Mr. Chung Ming Fat.

Save as disclosed above, as at 30 June 2012, the Directors are not aware of any other person (other than the directors or chief executive of the Company) who have the interests or short positions in the shares and underlying shares of the Company which would be required to be disclosed to the Company pursuant to Part XV of the SFO.

Share Option Schemes

(a) Pre-IPO Share Option Scheme

Pursuant to a Pre-initial public offering share option scheme (the "Pre-IPO Share Option Scheme") on 9 June 2007, the Company has granted 15,190,000 options to eligible directors, senior management and employees of the Group to subscribe for ordinary shares in the Company subject to the terms and conditions stipulated under the Pre-IPO Share Option Scheme. The exercise price shall be 50% of the final offer price to the public. The Pre-IPO Share Option Scheme will remain in force for a period of 10 years from the grant date.

Other Information (continued)

At 30 June 2012, there are 4,730,000 outstanding options granted under the Pre-IPO Share Option Scheme which have not been exercised yet. Share options granted under the Pre-IPO Share Option Scheme are exercisable at HK\$1.59 per share and the holders of the said share options may exercise the share options during the period from 29 June 2009 to 28 June 2012, both days inclusive.

Details of the share options outstanding as at 30 June 2012 which have been granted under the Pre-IPO Share Option Scheme are as follows:

	Date of Grant	Number of share options					
Name		Outstanding at 1 January 2012	Granted during the period	Exercised during the period	Lapsed on expiry	Cancelled upon termination of employment	Outstanding at 30 June 2012
Executive Directors							
Mr. Leung Yiu Chun	9 June 2007	320,000	-	(320,000)	_	_	_
Ms. Wong Fun Ching	9 June 2007	560,000	_	(560,000)	_	-	-
Other employees	9 June 2007	8,318,000	-	(3,438,000)	-	(150,000)	4,730,000
		9,198,000	_	(4,318,000)	-	(150,000)	4,730,000

(b) Share Option Scheme

Pursuant to a share option scheme (the "Share Option Scheme") adopted by the Company on 9 June 2007, the Directors may invite participants to take up options at a price determined by the Board of Directors but in any event shall not be less than the higher of (i) the closing price of the shares as stated in the daily quotations sheets issued by the Stock Exchange on the date of grant which must be a business day; (ii) the average closing price of the shares as stated in the daily quotations sheets issued by the Stock Exchange for the five business days immediately preceding the date of grant and; (iii) the nominal value of the shares. The option may be exercised in accordance with the terms of the Share Option Scheme at any time during the option period which may be determined and notified by the Board to the grantee at the time of making an offer which shall not expire later than 10 years from the grant date. As at the date of this report, no options have been granted or agreed to be granted pursuant to the Share Option Scheme.

Corporate Governance

The Board is committed to maintaining high standard of corporate governance practices to safeguard the interests of the Company's shareholders and to enhance corporate value and accountability. These can be achieved by an effective Board, segregation of duties with clear responsibility, sound internal control, appropriate risk assessment procedures and transparency to all the shareholders.

The Company has compiled with all the code provisions and, where applicable, the recommended best practices of the Code on Corporate Governance Practices as set forth in Appendix 14 of the Listing Rules throughout the period ended 30 June 2012.

Other Information (continued)

Model Code of Securities Transactions by Directors

The Company has adopted the Model Code as set out in Appendix 10 to the Listing Rules as its own code of conduct for dealing in securities by the Directors of the Company. Based on specific enquiry with the Directors, all the Directors have compiled with the required standards as set out in the Code throughout the six months ended 30 June 2012.

Purchase, Sale or Redemption of Listed Securities

During the six months ended 30 June 2012, neither the Company nor any of its subsidiaries had purchased, sold or redeemed the Company's listed securities.

Publication of Interim Results

The electronic version of this report will be published on the website of the Stock Exchange (www.hkexnews.hk) and the website of the Company (www.taoheung.com.hk).

Appreciation

The Board would like to thank the management of the Group and all the staff for their hard work and dedication, as well as its shareholders, business partners and associates, bankers and auditors for their support to the Group throughout the period.

By order of the Board **Chung Wai Ping** *Chairman*

Hong Kong, 23 August 2012